From the COO

Hello everyone,

While Chris is out on leave, I will be providing the quarterly updates on his behalf. My name is Martha Evans, and I joined PATH in September of last year. I look forward to interacting with you and thank you for your continued support in utilizing PATH to assist callers from your area.

- Northwest Illinois: I am pleased to announce that PATH now offers 211 services in Carroll, Jo Daviess, and Stephenson Counties, funded by the United Way of Northwest Illinois.
- Transitions of Western Illinois: PATH now provides after-hours answering services for Transitions of Western Illinois, based in Quincy.

Tidbit: As we near the end of the tax filing season, let's remind our communities that **MyFreeTaxes** is available in both English and Spanish. As in years past, live support via 211 helplines is available in more than 150 languages to help all U.S. taxpayers access free tax preparation support.

Warmest Regards,

Martha Evans
Chief Operating Officer
& Executive Director,
Human Resources.



Logan County

United Way 211 Report 1st Quarter

January 1st - March 31st, 2023

Table of Contents

Overview

- ✓ Total Calls
- ✓ Total Texts
- ✓ Total Spanish Calls
- ✓ COVID-19 Contacts

Contact Stats

- ✓ Call Time
- ✓ Contact Person Type
- ✓ Caller Demographics
- ✓ Referral Source

Contact Needs

- ✓ AIRS Problem Needs
- ✓ Unmet Needs
- √ Top 10 Agency Referrals
- √ Follow-Ups

Call Center

- ✓ InQueue and Handle Time
- ✓ Service Level
- √ Abandons
- ✓ Success Stories
- ✓ Call Density

Links/Resources





Overview

Total 211 Contacts







PATH 211



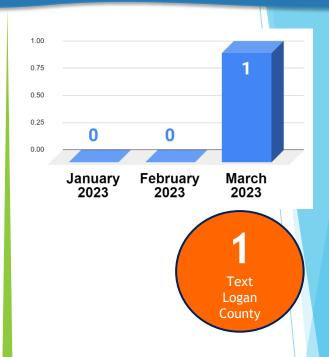
Overview, Cont.

Total 211 Texts




Texts Logan County

> Texts **PATH 211**



Last Quarter This Quarter





Overview, Cont.

Total Spanish 211 Calls











Last Quarter This Quarter





Last Year

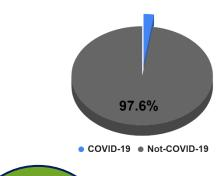
Note: Previous quarterly reports did not break this information down by month.



Overview, Cont.

COVID-19 Contacts





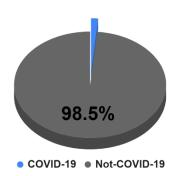






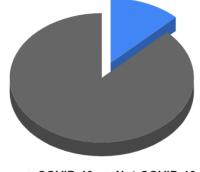
Last Quarter This Quarter

All of PATH 211





Last Year



• COVID-19 • Not-COVID-19

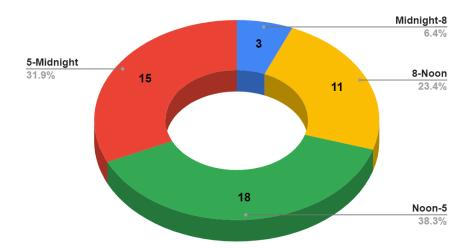
contacts related to COVID-19

Contact Stats

Call Time (

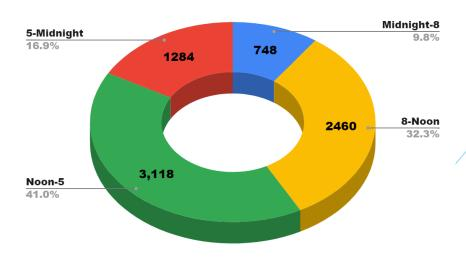
Chart describes the distribution of calls received during 4 different time periods:

- 1. Early morning hours (12am-8am)
- 2. Morning business hours (8am-12pm)
- 3. Afternoon business hours (12pm-5pm)
- 4. After hours (5pm-12am)



Local

All of PATH 211

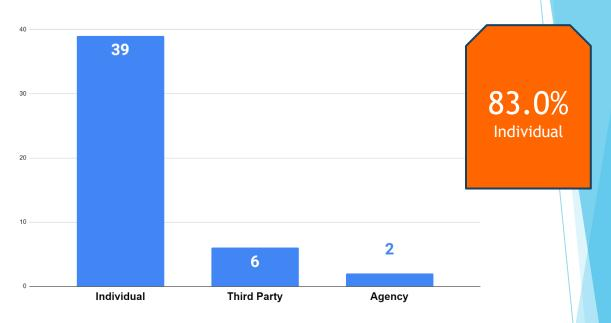


Contact Stats, Cont.

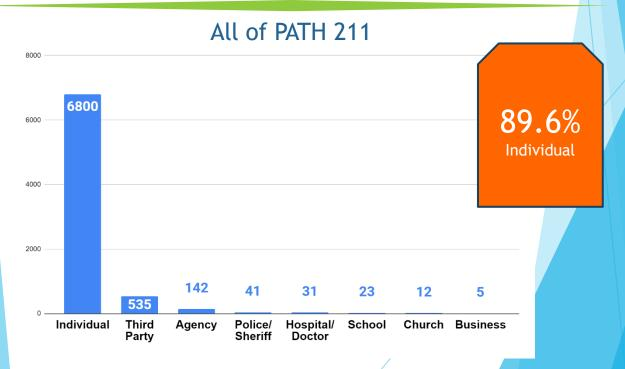
Contact Person Type



Contact Person Type describes the 211 caller and their role in contacting I&R services.

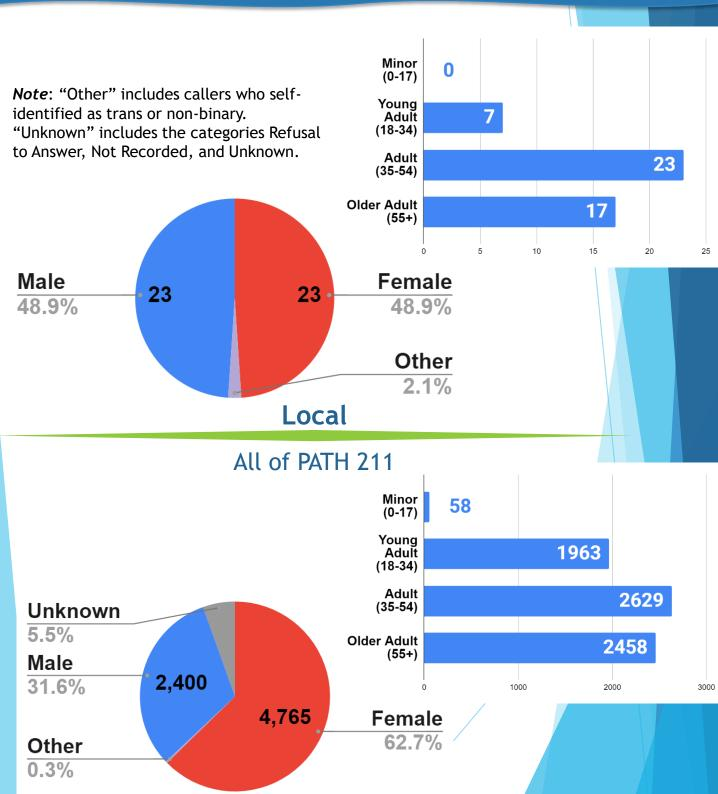


Local



Contact Stats, Cont.

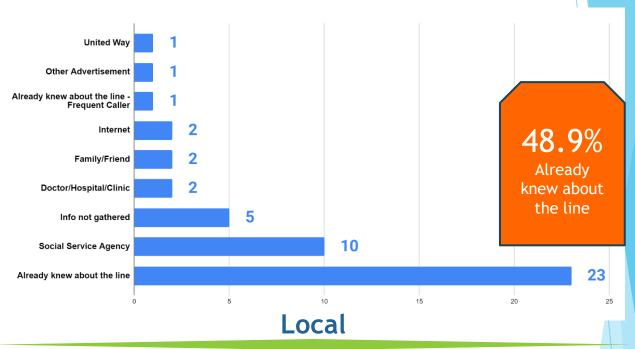
Caller Demographics



Contact Stats, Cont.

Referral Source

Referral source refers to how the caller found out about 211 services. **Note:** This report includes new categories, altering the data distribution compared to last quarter's report.





Contact Needs

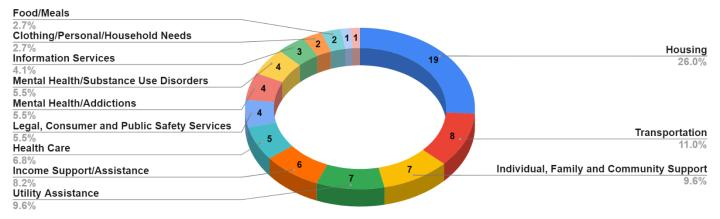
AIRS Problem Needs



This chart describes how AIRS Problem Needs were reported across all contacts. There are often multiple needs recorded per call. Colors do not correspond to the same categories in both charts.

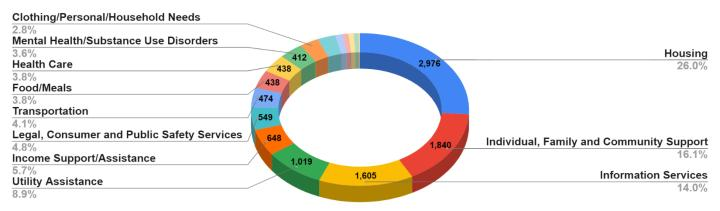
- AIRS= The Alliance of Information and Referral Systems. (AIRS home page)
- AIRS Problem Needs = List of national categories for I&R problem/needs is a means to organize the incredibly wide range of inquiries handled by I&R services and to provide for the consistent and credible reporting of community needs across jurisdictions.

Note: Logan County had 47 total 211 contacts and all of PATH had 7,561 total 211 contacts.



Local

All of PATH 211



Contact Needs, Cont.

Unmet Needs




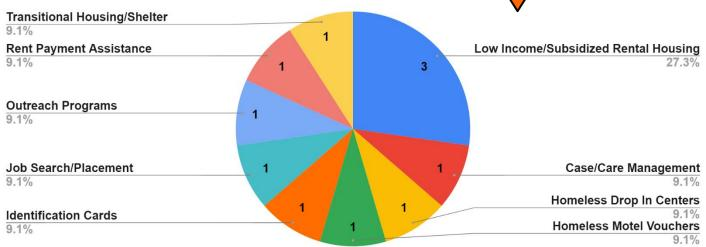
Each item on this list is a term in the Database that the 211 Call Center was unable to refer to a caller. Common reasons for that include:

- The caller already contacted the relevant agency but was ineligible.
- The caller already tried to contact the relevant agency without success.

- The type of service does not exist in the caller's area.

11 total unmet needs were recorded in Logan County across 9 distinct categories. Refer to the "Raw Data" link at the end of the report for the complete list.





Contact Needs, Cont.

Top Agency Referrals

11

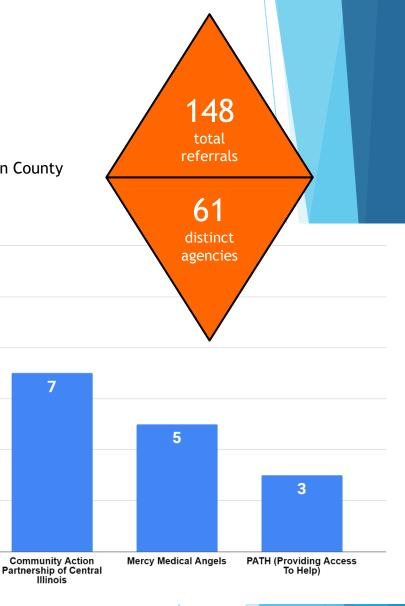
Salvation Army Lincoln

360 Life Center

This chart displays the top agencies by referral count. Refer to the "Raw Data" link at the end of the report for the complete list.

148 total referrals were made in Logan County across 61 distinct agencies.

West Lincoln Township

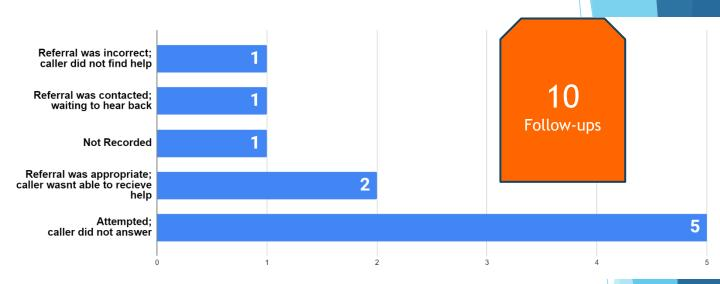


Contact Needs, Cont.

Follow-Ups



Note: PATH performed follow-up calls for a portion of the calls received. This chart breaks down the result of each follow-up attempt.



Local



Call Center

The following data corresponds to all of PATH 211, rather than to specific counties or areas.



InQueue and Handle Time



InQueue Time = how long a caller waits to speak with an agent. Handle Time = how long it takes to resolve a 211 call.

English

Spanish

0:21 Last Quarter 0:18

Average InQueue Time

0:14

Average InQueue Time

0:15 Last Quarter

9:12 ast Quarter

94.55%

8:55

Average Handle Time

8:47

Average Handle Time

7:52 Last Quarter

Service Level



Service Level = Percentage of calls answered within 90 seconds. Goal = 80%.

English

95.96%

Service Level

Spanish

97.79%

Service Level

96.00% Last Quarter

Last Quarter

Call Center, Cont.

Abandons 🖔

Abandons = Calls where the caller hung up while waiting to speak with an agent. Abandon Time = How long a caller waits to speak to an agent before hanging up. Abandon Rate = Percent of calls that are abandons. Goal = 9%.



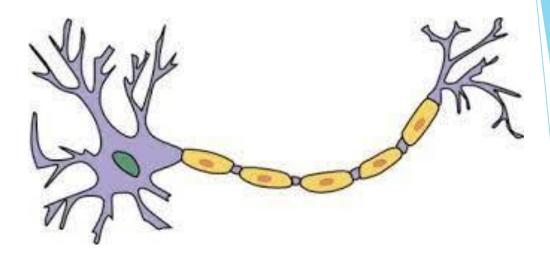
PATH Success Stories



The following are real 211 callers and their stories from this quarter. Certain details have been changed to preserve their anonymity.



Story 1



The caller had recently been diagnosed with a nerve disorder with an estimated recovery time of 4-6 months. Her job will hold her position for her for 12 weeks but without pay. She had been told by Unemployment that there was nothing they could do, and they suggested she call us. We were able to provide some resources for rent and utility assistance and scheduled a follow-up call to discuss additional possibilities for financial support. The caller expressed feeling overwhelmed, in part due to struggling with speech due to partial facial paralysis, but we were able to reassure her that we are always available for emotional support as well as for resource referrals.

Story 2

The caller mentioned that she had recently seen her primary care physician and was starting new psychiatric medication. She wanted to supplement the medication with some form of counseling, so our operator was able to provide her with several options in their area, including both individual and group counseling, as well as some options related to specific struggles she shared. During a follow-up call a few days later, she mentioned how thankful she was for the help finding those resources and that she would have been lost without the support of the initial operator.



Call Center, Cont.

Call Density



This map reflects call volume from each county with respect to that county's population. In effect, callers in the darker purple areas are calling us more frequently while callers in the darker orange areas are calling us less frequently. The red boundary indicates PATH's 211 service area.

Note: The legend indicates "Calls per Population per Year". That is, if Q1 data were constant for a whole year, the top category would receive at least one call for every 50 inhabitants that year.

Legend

1/50 - 1/100

1/100 - 1/200

1/200 - 1/400

1/400 - 1/800

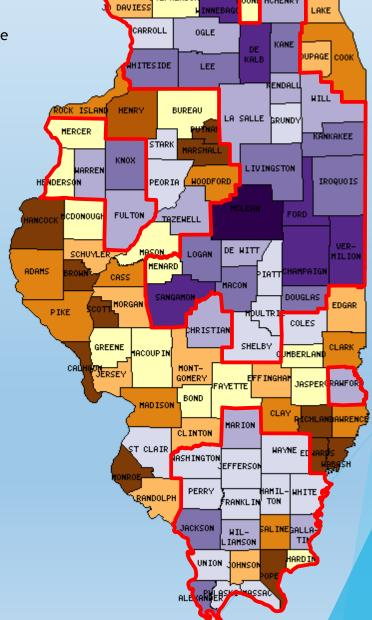
1/800 - 1/1600

1/1600 - 1/3200

1/3200 - 1/6400

 $1/6400 - 1/\infty$

1/50 +



TEPHENSON

MCHENRY

OONE

Feedback Survey

We're trying to make these reports more efficient and useful for you! Please follow the link below to share your thoughts with us about any aspect of these reports (information, layout, or anything else that comes to mind!).

https://forms.gle/DypSH5nYxiPYu5G96



Links/Resources

Links/Resources



PATH Inc. Website

https://www.pathcrisis.org/

211 Counts

https://uwaypath.211counts.org/

PATH Inc. Online Database

https://www.navigateresources.net/path/

AIRS

https://www.airs.org/i4a/pages/index.cfm?pageid=1

Raw Data

https://docs.google.com/spreadsheets/d/1ybHvmkTc4-JyZZKf-lioKDP-

pOAMocZlojDl6c9Wi6c/edit?usp=sharing

Submitted by:

Chris Baldwin

Director of Database Services 309-834-0590

